



Change of indicators from the second last to the last value



Improvement



No changes




Deterioration

### ECOLABEL licences (%)

2017

What is the percentage of companies marked by an Ecolabel licence on the total of the companies?

30.97

2017  30.97

#### Legend

 VARESE

### Urban green (m2)


2019


2020


How many square meters per inhabitant are there of accessible green areas?


19.3


19.4

2020  19.4

2019  19.3

2018  19.2

2017  19.2

2016  18.9

#### Legend

 VARESE