





Change of indicators from the second last to the last value


 Improvement


 No changes

 Deterioration

CO2 emissions (Tonnes)

What is the amount of equivalent CO2 in tonnes emitted per inhabitant?

2017 | 2019

 8.11 | 9.91





Legend

 MATERA

Flood risk (%)

What is the percentage of the population exposed to flood risks on the total population?

2018 | 2020

 0.2 | 0.2



Legend

 MATERA